

New Own Resources - The Perspectives for the EU Multiannual Financial Framework After 2013

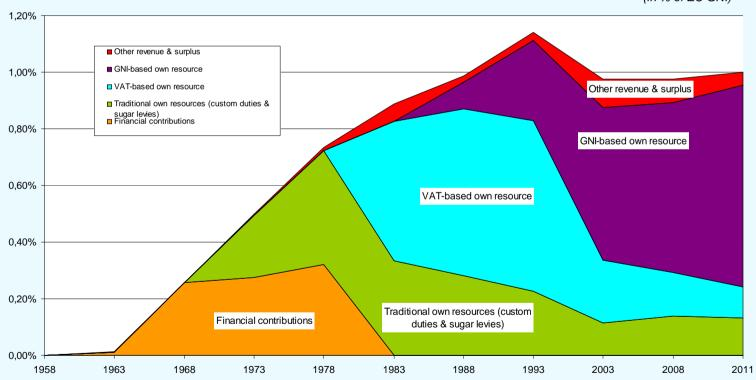
Deputy Permanent Secretary Peder Lundquist



EU budget revenue

Distribution of EU's budget revenue for 1958-2011

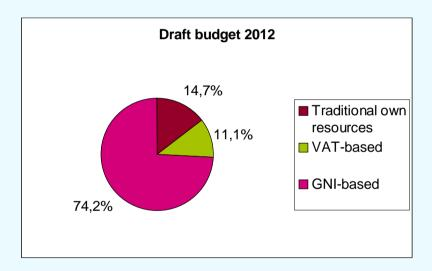
EU budget revenue 1958-2011 (in % of EU GNI)

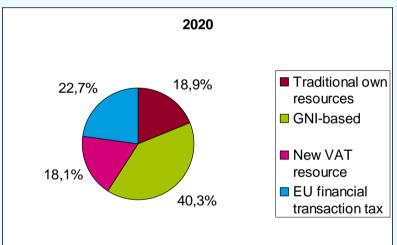


Source: EU Commission



Financing 2012 and 2020





Source: EU Commission



Corrections

The Commission proposes simple and transparent lump sum reductions in **GNI** based contribution for 2014-2020

	Gross reduction in annual GNI contributions for 2014-2020		
	(Mio. euro, current prices)		
Germany	2500		
Netherlands	1050		
Sweden	350		
UK	3600		

Source: EU Commission

Evolution in key parameters

	1984	2005	2011
Share of CAP in budget (% of total)	69%	50%	44%
VAT-based contribution (% of total)	57%	16%	11%
UK prosperity (GNI per capita PPS)	93% of EU10	117% of EU25	111% of EU27

Source: EU Commission, DG Budget